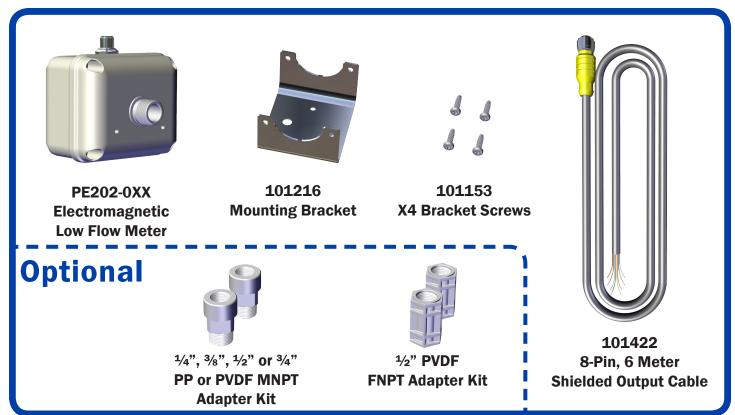



PE202 Quick Install Guide

Check Components



Positioning



Mounting Plate






Pipe Mounting



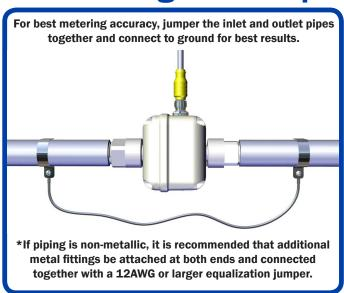
Adapter Kit (Optional)



Cable Connection



*Grounding Metal Pipe



To complete your installation, please see 'CONNECTIONS' in your PE202 instruction manual for power supply connection information.

For the most recent PE202 instruction manual please visit: http://www.seametrics.com/downloads